AIPT.LT

Ocean Yield

OCEAN YIELD

AIPT.LT

Ocean Yield

Akcijos kaina, NOK	61.00	
52 sav. Svyravimo ribos	50.00	71.00
Vidutinė apyvarta, vnt.	155,988	
Einamasis P/E	12.90	
Kapitalizacija, NOK	8,474,681,261	
P/Bv	1.15	
β, beta	0.93	
Buhalterinė vertė, NOK	53.22	
Akcijų skaičius	138,929,201	

	2011		2012		2013		2014		2015		2016	
PARDAVIMAI, 000 NOK	182,500	-	188,000	3.01%	239,000	27.13%	249,300	4.31%	256,700	2.97%	294,400	14.69%
	2011		2012		2013		2014		2015		2016	
PELNAS, 000 NOK	4,200	-	27,700	559.52%	82,700	198.56%	100,800	21.89%	105,000	4.17%	77,500	-26.19%
	EPS											
	0.042	-	0.280	566.67%	0.710	153.57%	0.750	5.63%	0.770	2.67%	0.550	-28.57%

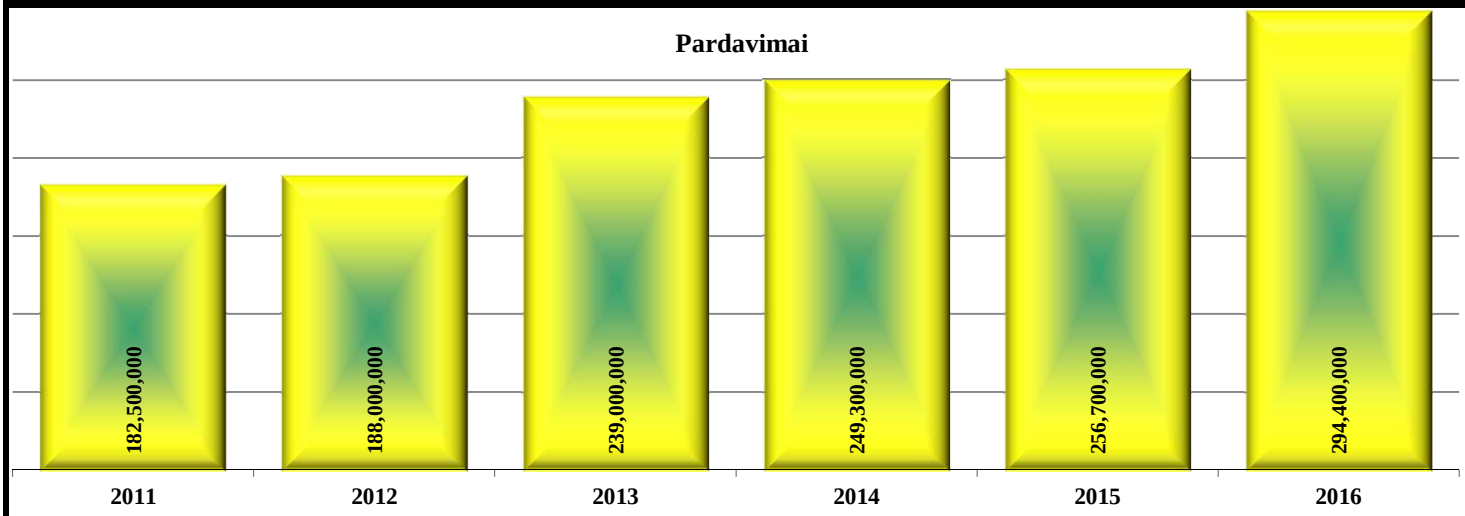

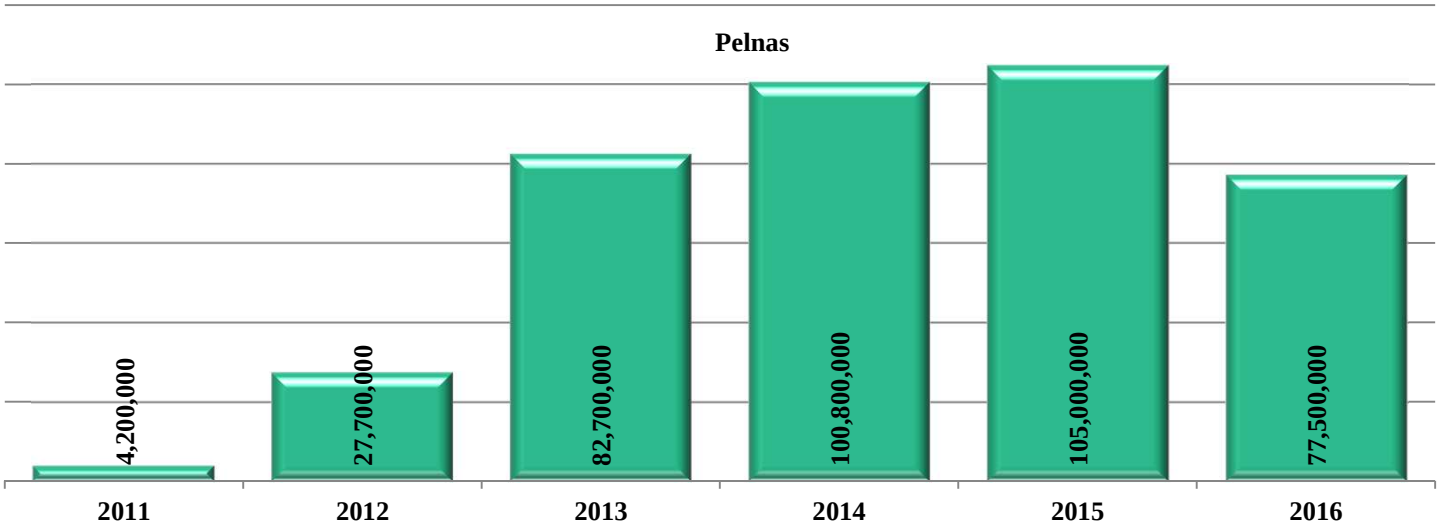

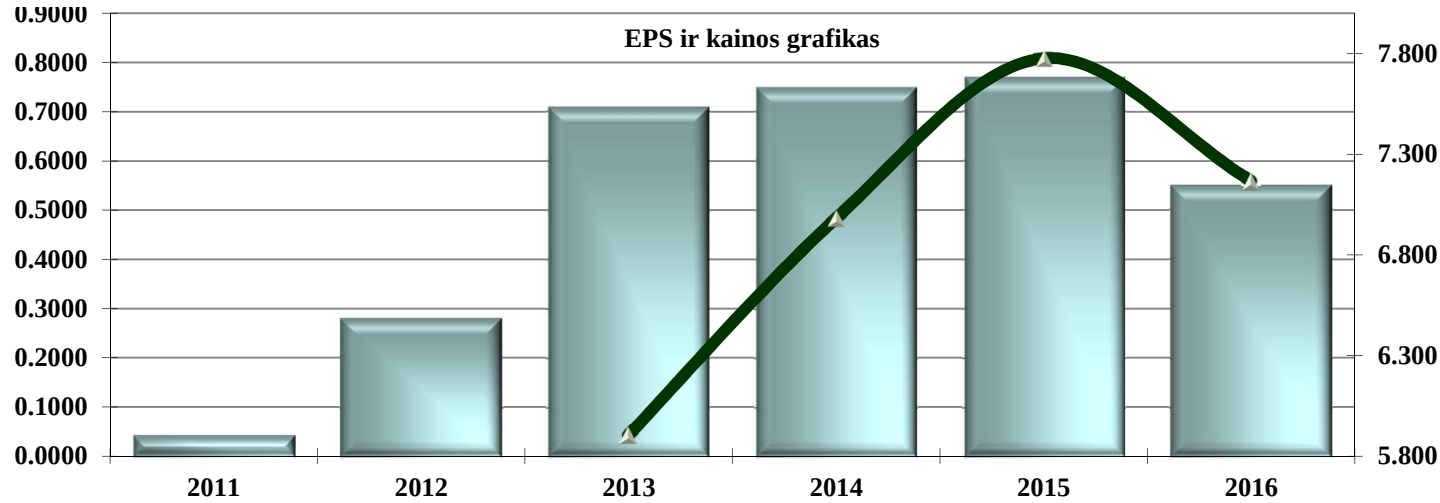

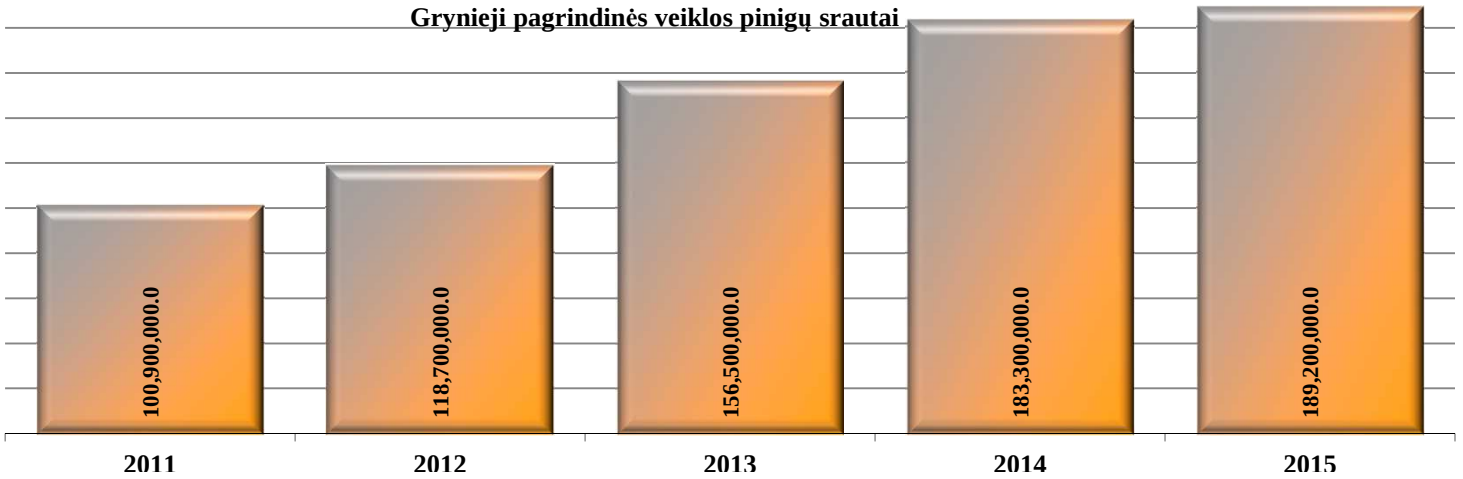

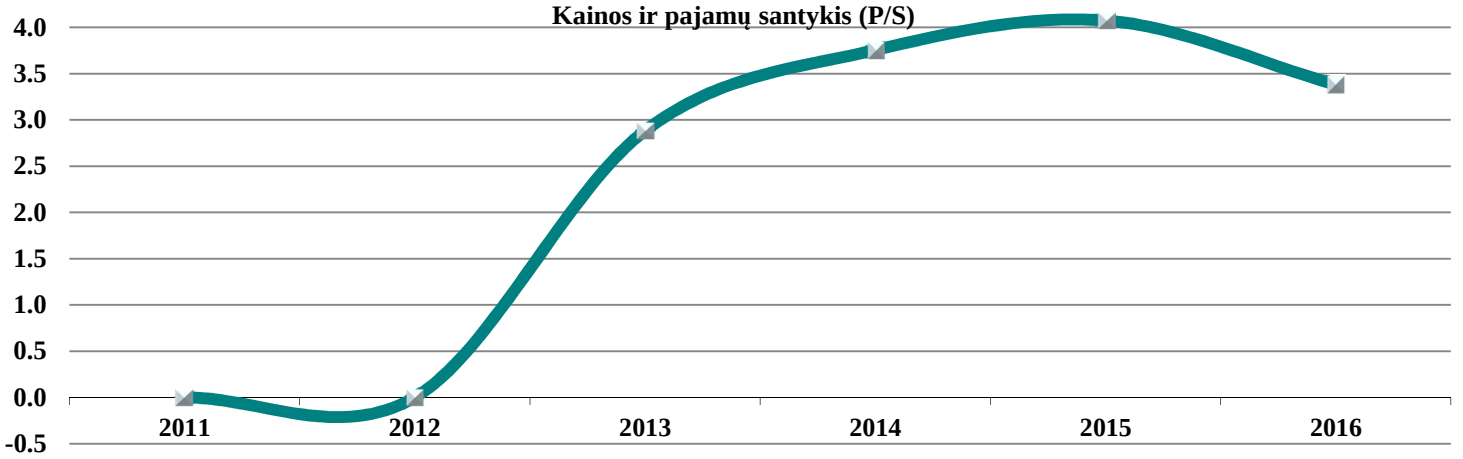

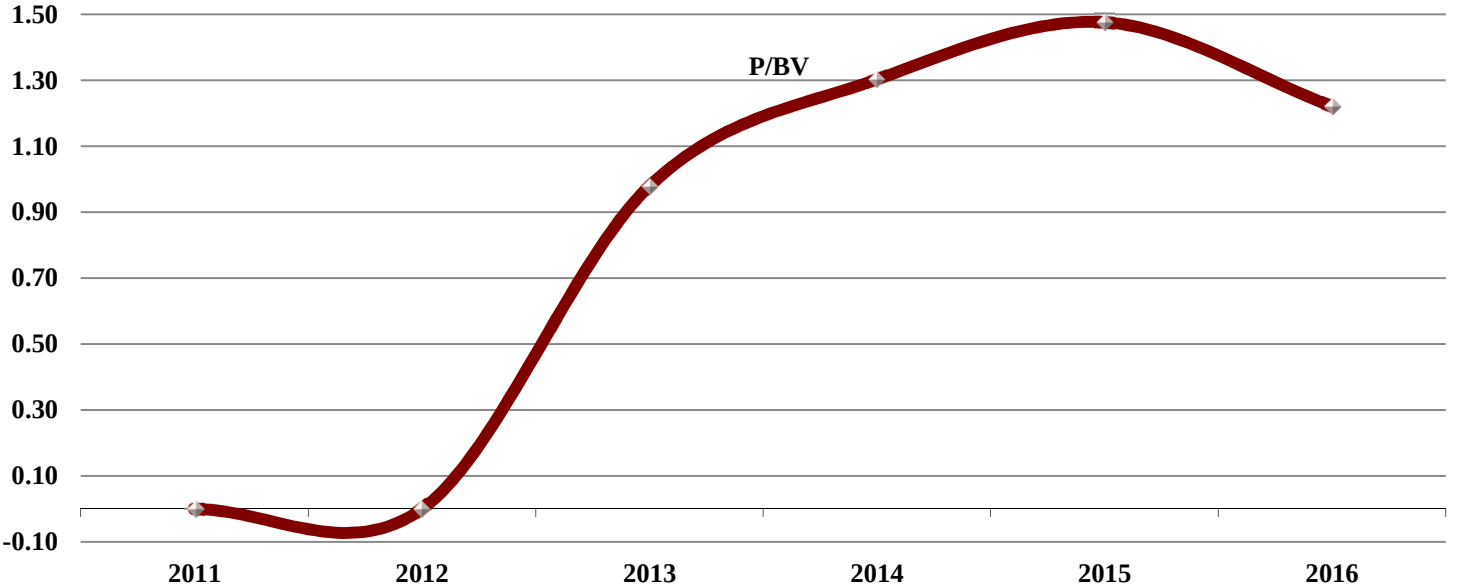

RODIKLIAI

Rodiklis	2012	2013	2014	2015	2016	2017	2018	2019	2020	2021	2022
ROAA	2.16%	5.22%	5.79%	5.47%	3.37%						
ROAE	9.72%	13.37%	14.17%	14.71%	10.17%						
EBITDA pelningumas	77.45%	86.90%	85.36%	76.20%	77.75%						
Atsargų apyvartumas	-	-	-	-	-						
Turto apyvartumas	0.13	0.14	0.14	0.13	0.11						
EV/EBITDA	5.91	7.34	9.17	11.47	11.31						
Kr. likvidumas (Quick ratio)	0.94	0.97	0.47	0.63	0.65						
Fin. svertas (Debt-To-Capital)	0.61	0.53	0.52	0.58	0.62						
Apyvartinis kapitalas, 000.	-8,300	40,630	-103,900	-78,900	-99,600						
Dividendo mokėjimo koeficientas	1.43	0.73	0.72	0.81	1.24						

REITINGAS 6

Apie bendrovę

Trumpinys (Ticker)	**OCY (Oslo birža)**
ISIN kodas:	**NO0010657448**
Nominalas, NOK	**10.00**
ICB:	**Shipping & Ports**
Prekybos sąrašas:	**Oslo Stock Exchange Primary List**
Internetinis puslapis:	**https://www.oceanyield.no/**
Indeksai:	**-**

DIREKTORIŲ TARYBA IR KITI INSAIDERIAI

FRANK O. REITE	Chairman
KJELL INGE RØKKE	Director
ANNE-CHRISTIN DØVIGEN	Director
JENS ISMAR	Director
ANNICKEN GANN KILDAHL	Director
LARS SOLBAKKEN	CEO

Tyrimai, analizė, patarimai

Daugiau informacijos:

www.aipt.lt

2017 ©, AIPT.LT Visos Teisės Saugomos